
A Minuet for Mozart

Did you know that Mozart loved puzzles and games? In fact, Mozart once created a party game in which the players composed music by rolling a set of dice to create their own minuets!

In honor of Mozart's game, here is a similar challenge for you. You will need: dice, the minuet template staff page, a pencil, and your piano. Ready? Here's how it works:


- 1. Roll one of the dice and find the corresponding number on the staff below.
- 2. Copy these notes onto the treble clef line of the first measure of the minuet template page. Don't forget the slurs and staccatos!
- 3. Repeat steps 1 and 2 until the melody of your minuet is complete.
- 4. Play your melody on the piano and choose either a G or a D to play as your harmony note in the left hand. Write your choice on the bass clef staff as a dotted half note.
- 5. Create a fun title for your minuet! You might also enjoy trying a few of the optional activities at the bottom of your staff page.





www.chrissyricker.com

Minuet

Composed by _____









Once your minuet is complete, have fun trying these ideas!

- 1. Create a special ending (Coda) for your minuet using notes from the G major chord.
- 2. Try repeating your minuet, playing the right hand one octave higher.
- 3. Change the B's to B-flats to make your minuet minor.
- 4. Transpose your minuet to the key of C major.